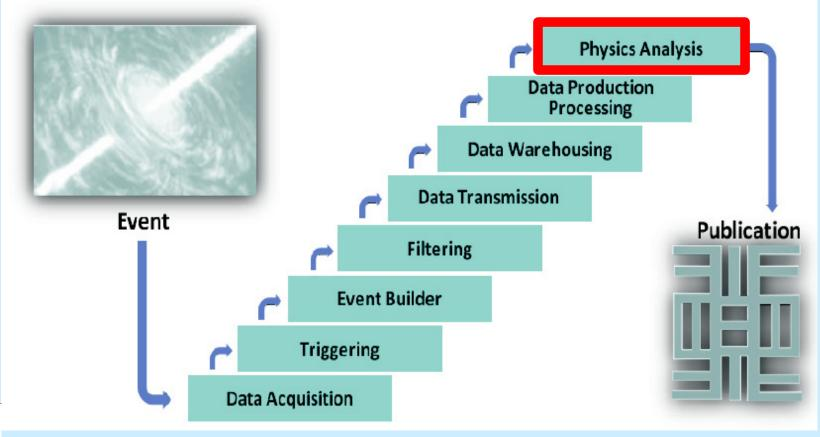
# Data Analysis: Organization and Status





Elisa Resconi, MPIK

# IceCube Physics Runs: from ~April to ~April

IceCube-9 strings (2006-2007)

Livetime: 137 days

Trigger rate: 80 Hz

On-line muon filter rate: 6 Hz

IceCube-22 strings (2007-2008)

Livetime: 276 days

Trigger rate: 450 Hz

On-line muon filter rate: 20 Hz

IceCube-40 strings (2008-2009)

Livetime: 330 days

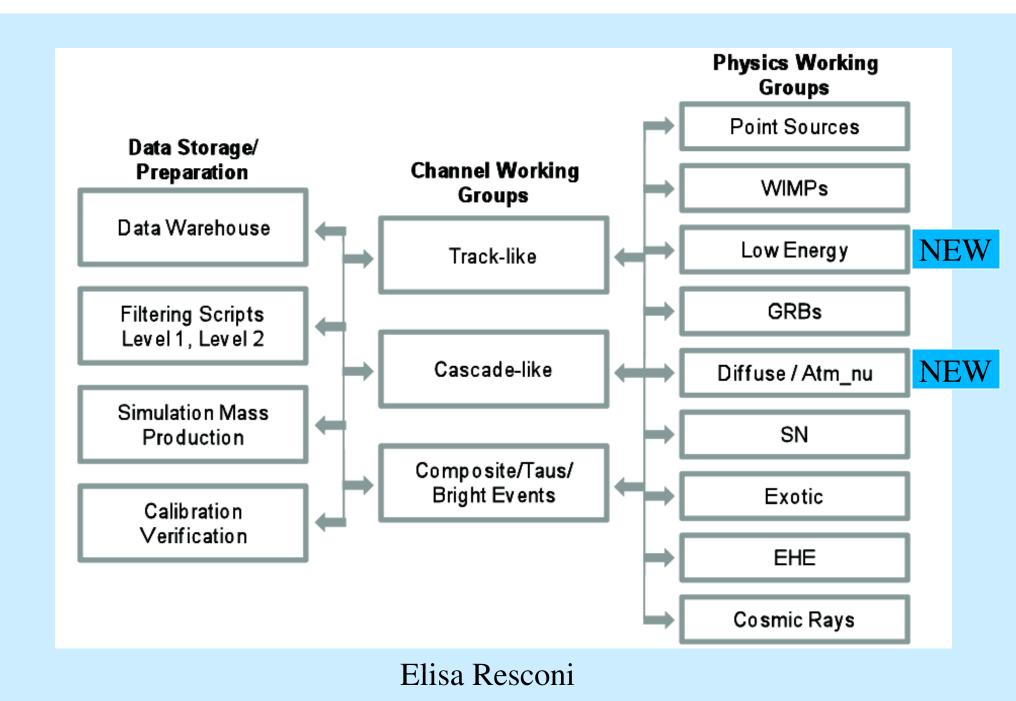
Trigger rate: 1000 Hz

On-line muon filter rate: 23 Hz

IceCube-59 strings (2009-...)

Trigger rate: 1500 Hz

On-line muon filter rate: 34 Hz



#### Physics Working Groups

**Point Sources** 

**WIMPs** 

Low Energy

**GRBs** 

Diffuse / Atm\_nu

SN

Exotic

EHE

Cosmic Rays

IC22, 3 steady searches,
soft spectra sources optimization
UHE, southern hemisphere optimization
flaring/periodic sources optimization
first paper submitted to ApJL
IC40, unblinding proposals under preparation
IC59, on-line filters submitted, under
verification



Point Sources

**WIMPs** 

Low Energy

**GRBs** 

Diffuse / Atm\_nu

SN

Exotic

EHE

Cosmic Rays

IC22, results published PRL

IC40, under preparation

IC59, on-line filters submitted, under

verification

New: Earth and Galactic halo, Deep Core

#### Physics Working Groups

**Point Sources** 

**WIMPs** 

Low Energy

**GRBs** 

Diffuse / Atm\_nu

SN

Exotic

EHE

Cosmic Rays

IC22, GRB080319B search, published PRL Northern GRBs, unblinded Southern GRBs, unblinded

IC40, GCNs sent by IceCube to ROTSE unblinding proposals under preparation

IC59, GCNs sent by IceCube to ROTSE (updated)

On-line filters submitted, under verification

#### Physics Working Groups

Point Sources

**WIMPs** 

Low Energy

**GRBs** 

Diffuse / Atm\_nu

SN

Exotic

EHE

Cosmic Rays

IC22, 2 analysis unblinded,
excess of events at high nch, in the
bottom part of the detector.
Hidden systematic effects under study.
Cascades analysis under discussion.
IC40, unbinned analysis under preparation
IC59, on-line filters submitted,
under verification



Point Sources

**WIMPs** 

Low Energy

**GRBs** 

Diffuse / Atm\_nu

SN

Exotic

EHE

Cosmic Rays

SNDAq extended to IceCube in 2007



Point Sources

**WIMPs** 

Low Energy

**GRBs** 

Diffuse / Atm\_nu

SN

Exotic

EHE

Cosmic Rays

Simulation of very high energetic events, done IC22, IC40, Tau signature analysis, on going



Point Sources

**WIMPs** 

Low Energy

**GRBs** 

Diffuse / Atm\_nu

SN

Exotic

EHE

Cosmic Rays

Independent simulation software IC22, unblinding proposal approved IC40, under preparation IC59, on-line filter



Point Sources

**WIMPs** 

Low Energy

**GRBs** 

Diffuse / Atm\_nu

SN

Exotic

EHE

Cosmic Rays

IC22, large scale anysotropy
IceTop26, CR energy spectrum
Coincident events for knee composition
... for systematic effects study?

## Channel: Muons

Neutrino-induced muon: CC muon neutrino interaction

- **≻**Point Source
- ➤ Diffuse
- >WIMPs
- **≻GRBs**

Time resolution: ~2-3 nsec

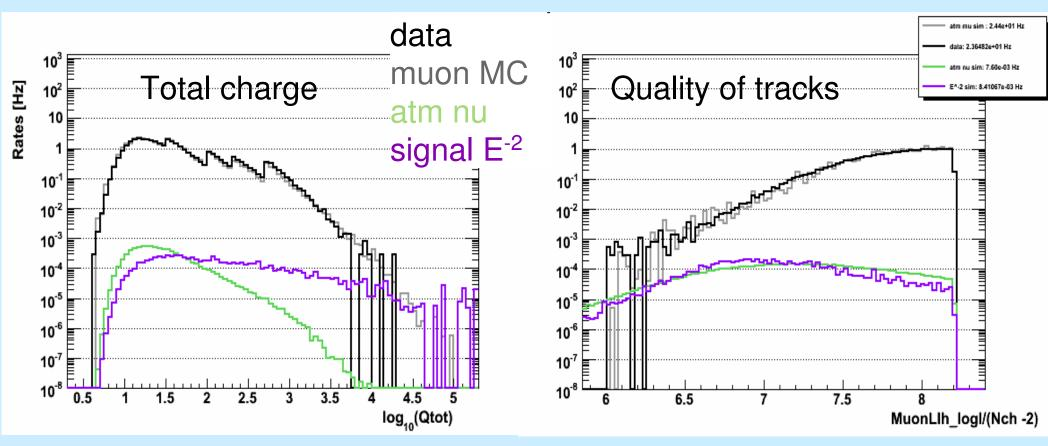
<u>Incoming Direction</u>: log-likelihood based reconstructions (with ice layers, analytic approximations)

Centralized Framework "Gulliver":

- >code reviewed
- >set of standard projects
- >constantly new implementations under test

## Channel: Muons

# IC59 filtering (filter level): very encouraging



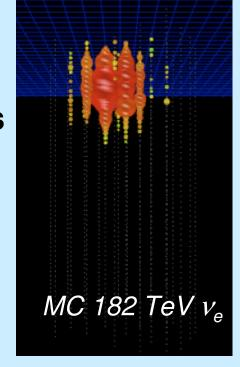
Total rate: 34.8 Hz (data) 34.7 (MC), 17 GB/d

## Channel: Cascades

#### Neutrino-induced cascades:

NC and CC electron neutrino events, NC muon neutrino events, and starting events

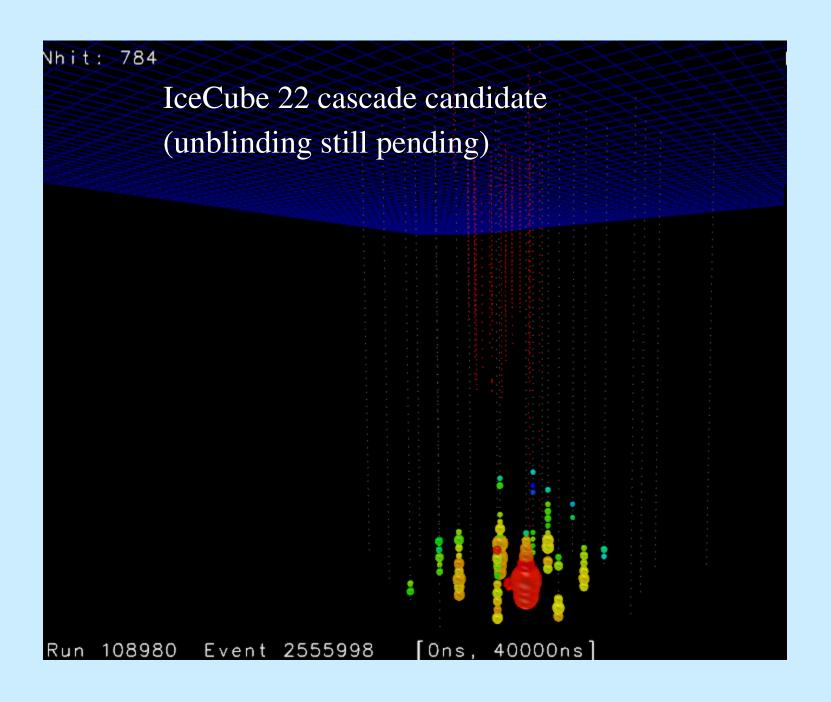
- ➤ Diffuse, atm nus
- ➤ Variable point sources
- **≻GRB**



Interaction vertex resolution:  $\sigma_x = 7 \text{ m } \sigma_y = 7 \text{ m } \sigma_z = 4 \text{ m}$ Energy reconstruction (using ice properties):  $\sigma(\log_{10}E) = 0.2$  (up to ~10 PeV)

Advances in methods for events identification IceCube 22: Rate( $v_e$ ) ~ 15 /day

# Channel: Cascades



# Channel: Composite/Bright Events

#### **Analysis Topics:**

➤ Tau: Double Bang events

(Learned & Pakvasa 1995)

>EHE /GZK

#### Reconstruction:

double-bang, other signatures under study on MC

Simulation: mass production started

Type: NuMu
E(GeV): 1.00e+10
Zen: 155.86 deg
Azi: 119.19 deg

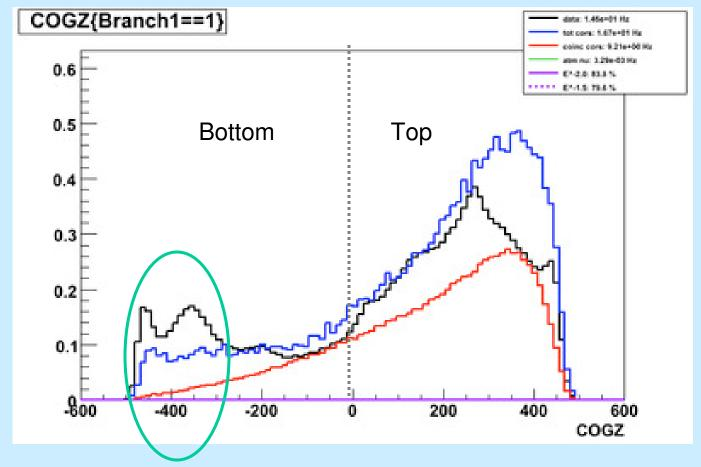
MC 10<sup>10</sup>eV V<sub>µ</sub>

Plans: 4 Tau analysis under going

EHE: IC22 analysis recently unblinded

GZK: new test recently performed

- Study of systematic effects in IceCube: permanent activity
- Calibration and verification wg
- Problematic issues integrated and discussed at the analysis call
   For example: Center Of Gravity Z (COGZ) distribution of events
   do not match MonteCarlo

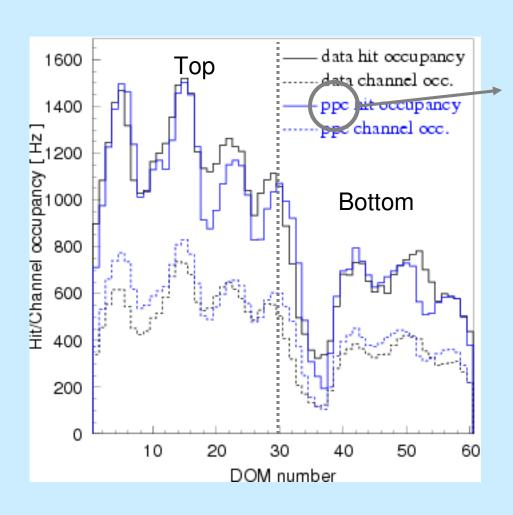


Data (IC40, L2a)
Corsika
Coincident Corsika

Always the same suspect:

are the properties of the ICE well understood?

It seams YES!



#### Simplified Simulation:

- Photon tables not included
- Only single muons
- Waveform not included

The problem(s) is(are) somewhere else

We are reviewing and integrating material about ALL the possible source of systematic errors; here few examples:

#### 1- Natural Materials:

- Atmosphere

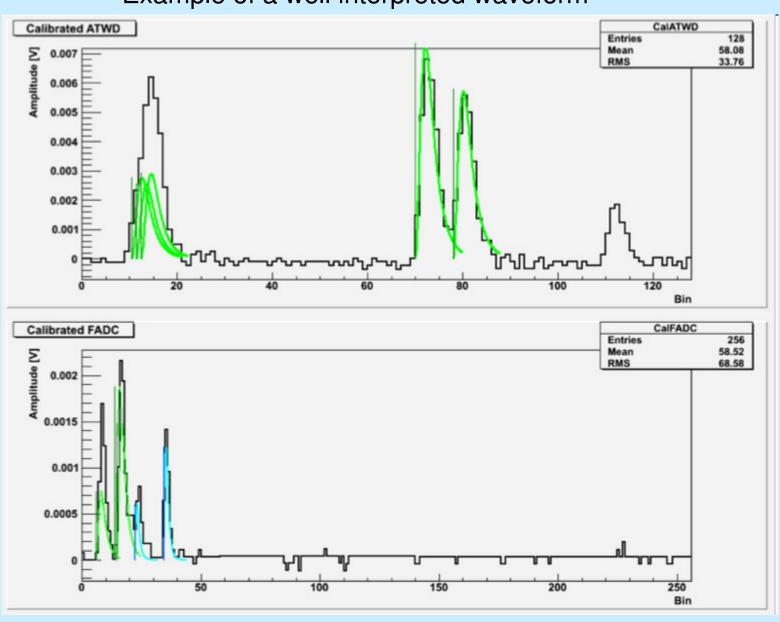
correlation of rates in IceCube with long and short term variations in the South Pole atmosphere

- Bulk Ice, Hole Ice new flasher runs planned; the analysis will be a distributed effort in the collaboration

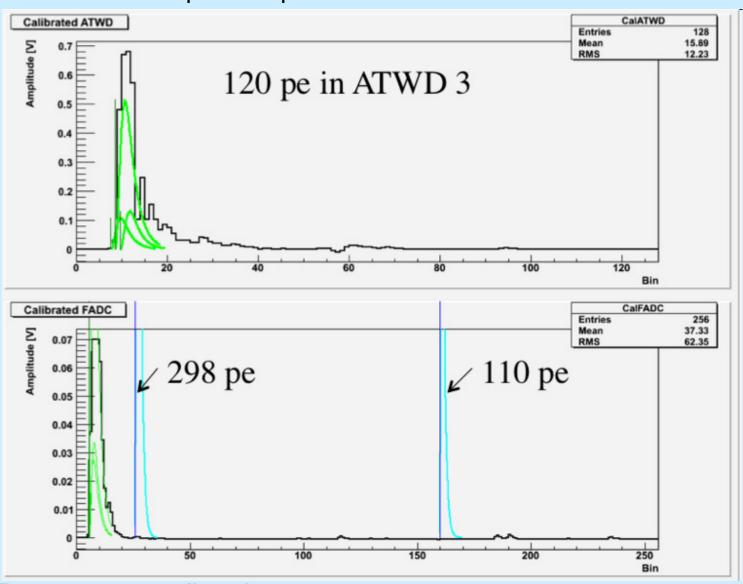
#### 2- Detector:

- DOM Sensitivity: Absolute SPE, Angular sensitivity,
   Wavelength dependence
- Time resolution and timing offsets
- Charge measurement (fADC, ATWD): gain calibration,
   PMT saturation and linearity.

#### Example of a well interpreted waveform



Example of a problematic waveform



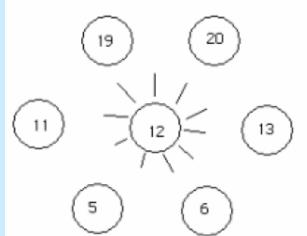
Bug recently fixed

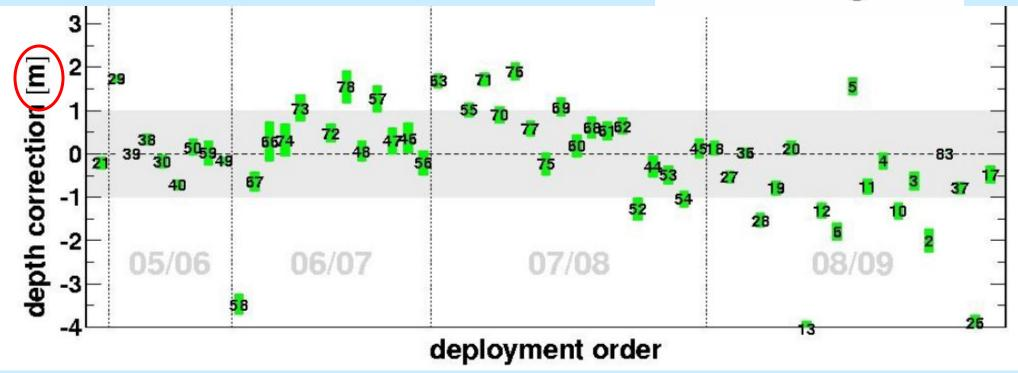
Question: can we exclude to have other issues like this?

- Geometry stage-1: from deployment (Survey data, Drill data etc)

- Geometry stage-2: from flasher data

Flash 6 DOMs and read out surrounding strings





The geometry of IceCube is well understood!

- 3- Theoretical Uncertainties:
  - Fluxes
  - Charm component of cosmic ray showers
- 4- Analysis Methods: introduced biases
  - Reconstruction:
    - type of events,
    - direction,
    - energy

Various tests in order to determine impact of systematic effects

Stretched Ice
Stretched DOM sensitivity
Etc.

#### To be improved:

- Integration of systematic checks
- Increase the distribution of this task
- More checks at lower level, not analysis oriented
- Introduction of data quality verification at low level
- Suggestions are welcome ....

## **Procedures**

#### Data Analysis: from the idea to the unblinding approval

- -1- Working group discussion, internal referee
- -2- Approval from working group
- -3- Plenary presentation of the unblinding proposal at the analysis call
- -4- Independent referee process
- -5- Final approval comes from the entire collaboration
- -6- Results

#### Publication:

- -1- First draft circulated to the entire collaboration
- -2- Internal Referee: new draft
- -3- New draft to the collaboration

# **Procedures**

- Maintain flow of the analysis
- Maintain/integrate/distribute efforts towards study of systematics effects
- Continue feedback distributed model
- Operate IceCube towards discovery!

# Backup

